





## Description

Standing server rack with Vented door, 4 fans, 1 shelf and 1 PDU 8 outlet

#### Main material:

Cold-rolled steel

#### Load capacity:

Static load: 800KG

#### Surface treatment:

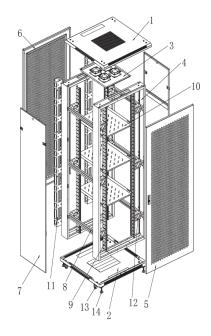
Degreasing, pickling, phosphating ,laundering, powder coating

### Features:

- Exquisite design with precise dimensions and craftsmanship
- Two side panels for each side can be separately open with locks, which are easy to operation and maintenance
- Two back sides with multifunctional cable routing panels
- High-class locks
- Casters and support feet can be installed simultaneously
- Optional pedestals for fixation, cable routing, ventilation, and rat proof
- Curved front screen door & back double screen door enable equipment to ventilate well
- Various optional accessories
- Pro-Rack logo is printed on the side panel

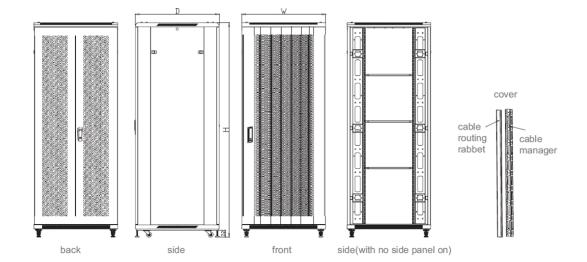


### **Structure**



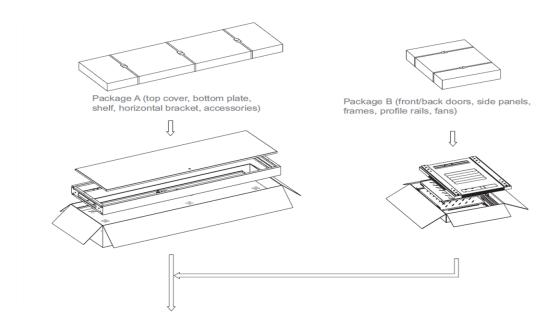
- 1. Top cover
- 2. Bottom plate
- 3. Fans
- 4. Frame
- 5. Front door
- 6. Back door
- 7. Side panel
- 8. Horizontal bracket
- 9. Profile rails
- 10. Shelf
- 11. Cable manager
- 12. Junction box
- 13. Caster
- 14. Support foot

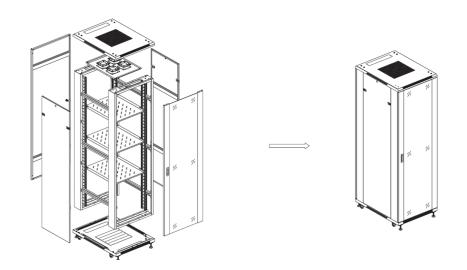
## Size





# Installing







# **Technical parameters:**

NANES	QUANTITY	UNIT	MATERIALS	SURFACE TREATMENT	REMARKS
Top Covers	1	Pc	1.2mm cold-rolled steel	powder coating	
Bottom plates	1	Pc	1.2mm cold-rolled steel	powder coating	
Fans	4	Pc	1.2mm cold-rolled steel	powder coating	
Frames	2	Pc	1.2mm cold-rolled steel	powder coating	
Front doors	1	Pc	5mm tempered glasses 1.2mm cold-rolled quality steel	powder coating	door type E or B
Back doors	1	Pc	1.2mm cold-rolled steel	powder coating	door type K
Side panels	2	Pc	1.0mm cold-rolled steel	powder coating	
Rails	4	Pc	2.0mm cold-rolled steel	powder coating	
Shelves	1	Pc	1.2mm cold-rolled steel	powder coating	
Casters	4	Pc			
M12 support feet	4				
Cage nuts	40				
Sockets with 8 outlet	1				
Beams	6	Pc	1.2mm cold-rolled steel	powder coating	
Junction boxes	12	Pc	2.0mm cold-rolled steel		

TYPES	PR-FG8842			
CAPACITY (U)	42U			
WIDTH	800			
DEPTH	800			
HEIGHT	2055			
WHOLE PACKAGE				
WIDTH	820			
DEPTH	1020			
HIGHT	2065			
VOLUME (M³)	1.389			
	FLAT PACKAGE			
PACKAGE A	1980*820*320			
PACKAGE B	1020*820*130			
PACKAGE C	1910*60*730			
VOLUMES (M3)	0.607			
Front Door	Glass			

# **Color:**

**BLACK (RAL9005)**